


408CMQ060

Technical Data Data Sheet N1229, Rev C

RoHS 🕞

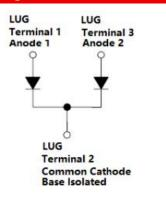
408CMQ060 SCHOTTKY RECTIFIER



Features

- 150[°]C T_J operation
- Center tap module
- High purity, high temperature epoxy encapsulation for
- enhanced mechanical strength and moisture resistance
- Low forward voltage drop
- High frequency operation
- Guard ring for enhanced ruggedness and long term reliability
- Base plate: Nickel plated; Terminals: Nickel plated
- The terminal hardware is supplied with the module.
- The mounting hardware is not supplied. Recommended is the use of 1/4-20 or M6 screws with spring washer.
- This is a Pb Free Device
- All SMC parts are traceable to the wafer lot
- Additional testing can be offered upon request

Circuit Diagram



Applications

- High current switching power supply
- Plating power supply
- Free-Wheeling diodes
- Reverse battery protection
- Converters
- UPS System
- Welding

Maximum Ratings(limiting values, at 25 °C unless otherwise specified)

Characteristics	Symbol	Condition	Max.	Units	
Peak Repetitive Reverse Voltage Working Peak Reverse Voltage DC Blocking Voltage	V _{RRM} V _{RWM} V _R	-	60	V	
Average Rectified Forward Current	I _{F(AV)}	50% duty cycle @T _c =109°C,	200(Per Leg)	A	
		rectangular wave form	400(Per Device)		
Peak One Cycle Non-Repetitive Surge Current (Per Leg)	I _{FSM}	8.3 ms, half Sine pulse	3960	А	
Non-Repetitive Avalanche Energy(Peg Leg)	Eas	TJ=25℃,I _{AS} =1A,L=30mH	15	mJ	
Repetitive Avalanche Current(Peg Leg)	I _{AR}	Current decaying linearly to zero in 1 μ sec Frequency limited by T _J max. V _A =1.5×V _R typical	1	A	

• China - Germany - Korea - Singapore - United States •

http://www.smc-diodes.com - sales@ smc-diodes.com •



Technical Data Data Sheet N1229, Rev C

408CMQ060

RoHS 🤇

Electrical Characteristics:

Characteristics	Symbol	Condition	Тур.	Max.	Units
Forward Voltage Drop(Per Leg)*	V _{F1}	@ 200A, Pulse, TJ = 25 °C @ 400A, Pulse, TJ = 25 °C	0.61 0.78	0.68 0.83	V
	V _{F2}	@ 200A, Pulse, TJ = 125 °C @ 400A, Pulse, TJ = 125 °C	0.56 0.71	0.59 0.76	V
Reverse Current(Per Leg)*	I _{R1}	$@V_R = rated V_{R, T_J} = 25 \ ^{\circ}C$	0.8	2.2	mA
	I _{R2}	$@V_R = rated V_{R, T_J} = 125 \circ C$	133	600	mA
Junction Capacitance(Per leg)	Ст	@V _R = 5V, T _C = 25 °C f _{SIG} = 1MHz	6890	10000	pF
Voltage Rate of Change	dv/dt	-	-	10,000	V/μs
Insulation Voltage	V _{RMS}	-	-	1000	V

* Pulse width < 300 µs, duty cycle < 2%

Thermal-Mechanical Specifications:

Characteristics	Symbol	Condition	Specification		Units
Junction Temperature	TJ	-	-55 to +150		°C
Storage Temperature	T _{stg}	-	-55 to +150		°C
Typical Thermal Resistance Junction to Case(Per leg)	Rejc	DC operation	0.30		°C/W
Typical Thermal Resistance Junction to Case(Per package)	Rejc	DC operation	0.15		°C/W
Typical Thermal Resistance, case to Heat Sink	$R_{ hetacs}$	Mounting surface, smooth and greased	0.05		°C/W
Mounting Torque	Т _м	-	Mounting Torque Terminal	3.84(min) 4.80(max) 2.35(min)	Nm
Approximate Weight	wt	-	Torque 3.43(max) 110		g
Case Style	PRM4 Isolated				

• http://www.smc-diodes.com - sales@ smc-diodes.com •

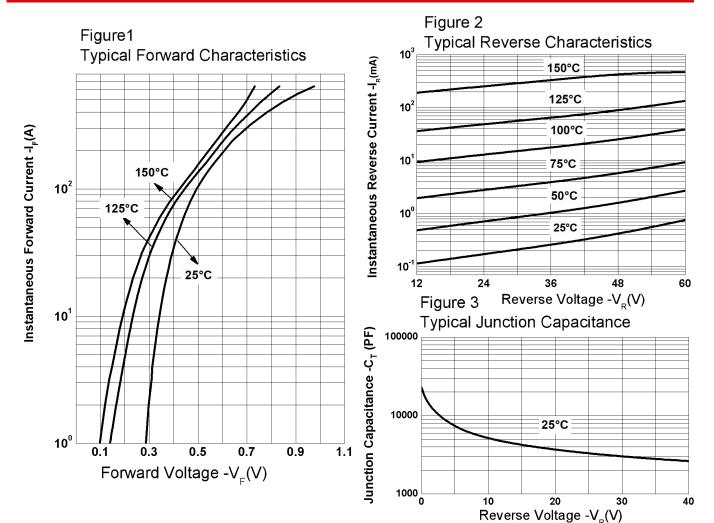


408CMQ060

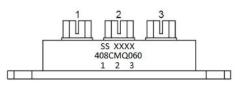
Technical Data Data Sheet N1229, Rev C



Ratings and Characteristics Curves



Marking Diagram



Where XXXX is YYWW

408CMQ060	= Part name
SS	= SS
YY	= Year
WW	= Week

Cautions: Molding resin Epoxy resin UL:94V-0

Ordering Information

Device	Package	Shipping	
408CMQ060	PRM4 Isolated (Pb-Free)	9 pcs/box	

- China Germany Korea Singapore United States •
- http://www.smc-diodes.com sales@ smc-diodes.com •



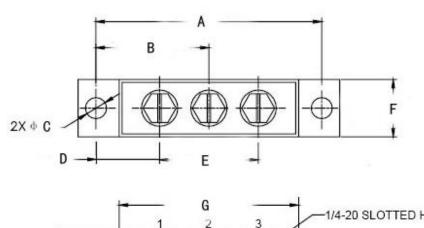
408CMQ060

Technical Data Data Sheet N1229, Rev C



Inches

Mechanical Dimensions PRM4 Isolated(Millimeters/Inches)



Л

٦٢

		Min.	Max.	Min.	Max.
HEX	А	78.74	81.28	3.100	3.200
	В	37.47	42.55	1.475	1.675
	С	6.89	7.69	0.271	0.303
	D	19.51	24.59	0.768	0.968
	E	33.02	38.10	1.300	1.500
	F	17.78	20.32	0.700	0.800
	G	60.96	64.77	2.400	2.550
	Н	17.56	23.55	0.691	0.927
	I	90.17	92.71	3.550	3.650
	J	3.02	3.68	0.119	0.145
	к	15.75	17.50	0.620	0.689

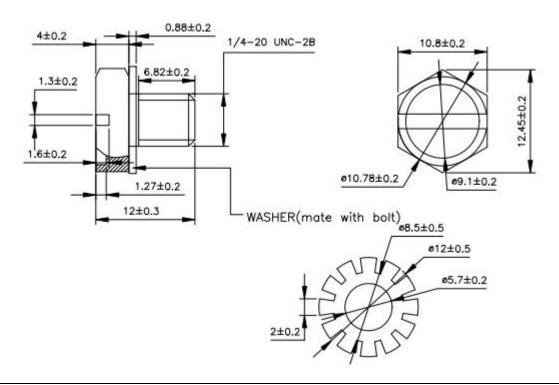
Millimeters

SYMBOL

1/4-20 screws (Millimeters)

ľ

Н



κ

• China - Germany - Korea - Singapore - United States •

http://www.smc-diodes.com - sales@ smc-diodes.com •



Technical Data Data Sheet N1229, Rev C

408CMQ060



DISCLAIMER:

1- The information given herein, including the specifications and dimensions, is subject to change without prior notice to improve product characteristics. Before ordering, purchasers are advised to contact the SMC Diode Solutions sales department for the latest version of the datasheet(s).

2- In cases where extremely high reliability is required (such as use in nuclear power control, aerospace and aviation, traffic equipment, medical equipment, and safety equipment), safety should be ensured by using semiconductor devices that feature assured safety or by means of users' fail-safe precautions or other arrangement.

3- In no event shall SMC Diode Solutions be liable for any damages that may result from an accident or any other cause during operation of the user's units according to the datasheet(s). SMC Diode Solution assumes no responsibility for any intellectual property claims or any other problems that may result from applications of information, products or circuits described in the datasheets.
 4- In no event shall SMC Diode Solutions be liable for any failure in a semiconductor device or any secondary damage resulting from use

at a value exceeding the absolute maximum rating.

5- No license is granted by the datasheet(s) under any patents or other rights of any third party or SMC Diode Solutions.
6- The datasheet(s) may not be reproduced or duplicated, in any form, in whole or part, without the expressed written permission of SMC Diode Solutions.

7- The products (technologies) described in the datasheet(s) are not to be provided to any party whose purpose in their application will hinder maintenance of international peace and safety nor are they to be applied to that purpose by their direct purchasers or any third party. When exporting these products (technologies), the necessary procedures are to be taken in accordance with related laws and regulations..

http://www.smc-diodes.com - sales@ smc-diodes.com •